
BLUE CROWN STRATEGY

Make your stock market investments work for you!






SINCE - 2006 INDIA | UAE | UK



Stock Recommendations From Different MCap Levels and Different Sectors



Selection of 10 Stocks As Per Investor **Preference &** Investment Amount






BASKET TYPES

1. LARGE CAP - 10 STOCKS 2. LARGE & MID - 5L + 5M 3. FLEXICAP A. 5L + 3M + 2SB.4L + 3M + 3SC.2L + 4M + 4S





Stocks are fundamentally sound and technical analysis gives effective entry and exit points





TechnoFunda Analysis



Follows principle of "Buy at every lows and sell at every highs"








3 Entry Levels & 4 Exit Levels

First level is at CMP and other 2 levels are at a gap of 2-10% and exit levels are a gap of 2-50%






Untimely Exit Call

During times of change in company policies or sector policies



Holding Period Upto 1 Year


Medium to High Risk Product






Advisory Subscription Rs. 1199* Per Basket & Rs. 119* Per Script



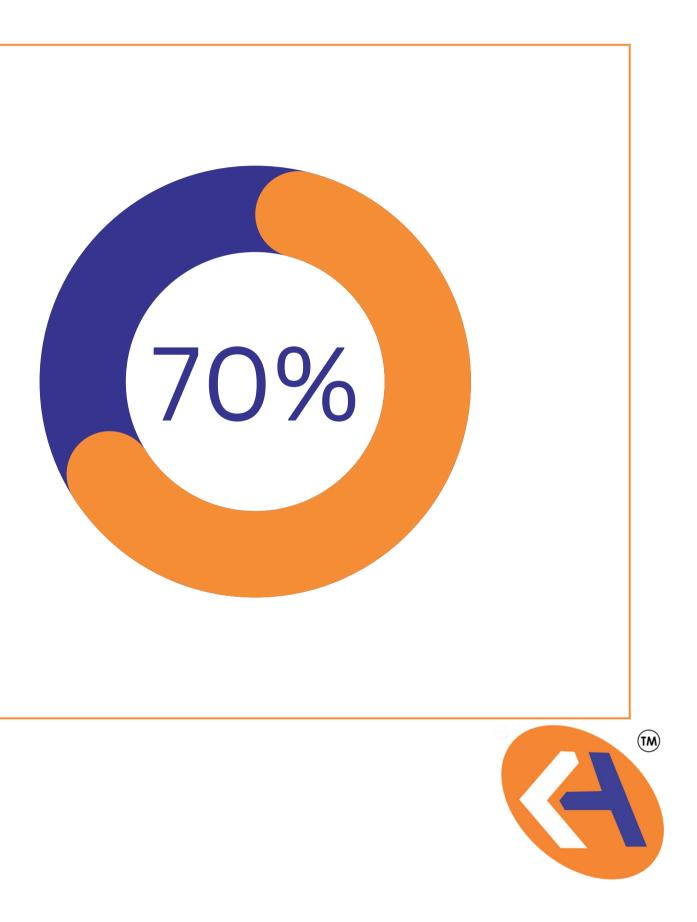




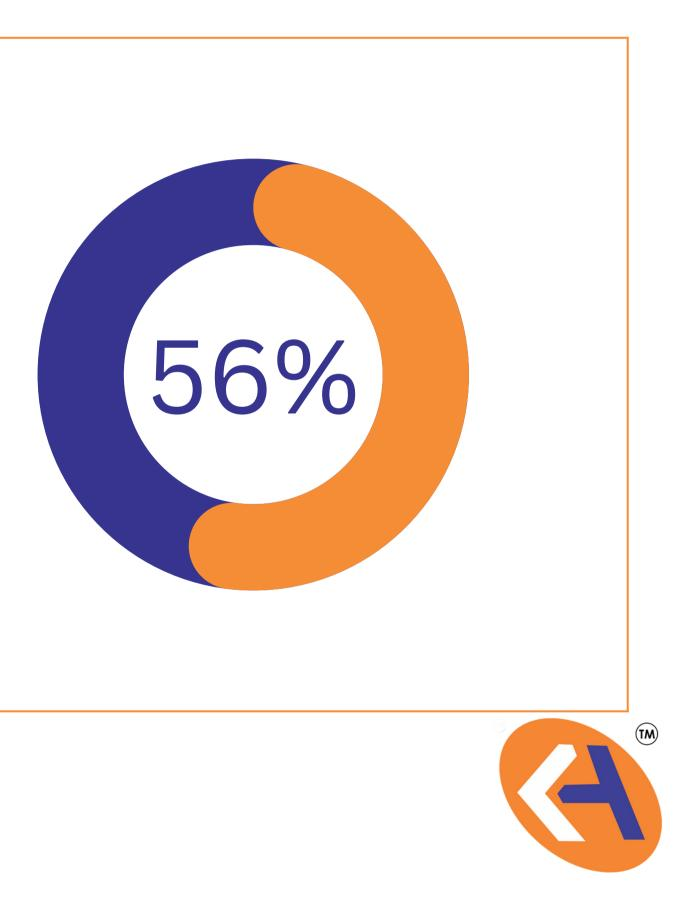
Performance For The Year 2023




Highest Stock Return Achieved This Year



Out of all our stock recommendations throughout the year, 56% of them achieved all their targets



Out of all our stock recommendations, 84% of them achieve their first target in three months



Always Remember!

"Return From Strategy Is Far **Better Than Return From A Product**"





THANK YOU

