CAPITAL CRAFT STRATEGY


Make your stock market investments work for you!





SINCE - 2006 INDIA | UAE | UK





A Scalping Product with Weekly Profit Payouts




Trades in 2 Important Indices

NIFTY BANK NIFTY









There are 2 Ways to Participate in **This Strategy**



FOR NIFTY

1. Investment Margin - Rs. 26,25,000 2. Equity Holding of Rs. 26,25,000 with Investment Margin of Rs. 7,50,000

*Existing Equity Portfolio can be Pledged w/o Any Charges




FOR BANK NIFTY

1. Investment Margin - Rs. 24,00,000 2. Equity Holding of Rs. 23,10,000 with Investment Margin of Rs. 7,50,000

*Existing Equity Portfolio can be Pledged w/o Any Charges










Opportunity to Earn Weekly



Low to Medium **Risk - Prudent &** Disciplined Investment Process









Healthy Returns Managed By Financial **Experts**



Easy to Liquid with No Lock-In Period





NIFTY PAST PERFORMANCE

	Client Name - XYZ		
Date	Weekly Profit	Reserve @ 10%	Pay Out (Weekly)
17/07/2023	11520	1280	12800
24/07/2023	5760	640	6400
31/07/2023	29385	3265	32650
07/08/2023	33120	3680	36800
14/08/2023	20160	2240	22400
21/08/2023	4050	450	4500
21/08/2023	21060	2340	23400
28/08/2023	17280	1920	19200
04/09/2023	10710	1190	11900
11/09/2023	28620	3180	31800
21/09/2023	5400	600	6000
25/09/2023	20070	2230	22300
04/10/2023	15358	1535	16893
10/10/2023	27519	3175	30694
16/10/2023	22959	2260	25219
23/10/2023	23592	2740	26332
01/11/2023	54903	6275	61178
07/11/2023	19087	2225	21312
15/11/2023	6703	780	7483
20/11/2023	19549	2290	21839
Total	396805	44295	441100


As On 20th Nov, 2023.

Monthly	ROI (%)
51850	1.98
106300	4.05
72000	2.74
99138	3.78
55158	5.76
111812 441100	4.26



Advisory Subscription Rs. 5900* (Monthly)

Prices are inclusive of 18% GST





Always Remember!

"Return From Strategy Is Far **Better Than Return From A Product**"





THANK YOU

